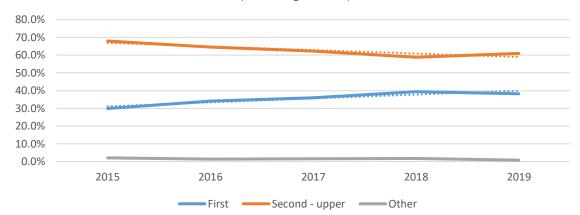
# **Key charts on Final Honour School outcome trends to support University of Oxford Degree Outcomes Statement**

## Outcome trends by division (all undergraduates)

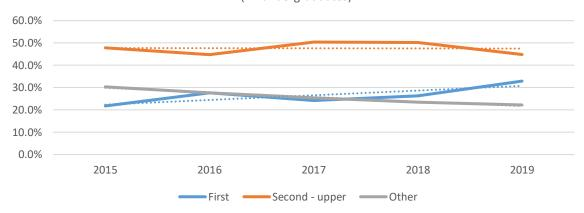
## **Humanities Level 6 (Bachelors) Degree Outcomes**

(All undergraduates)



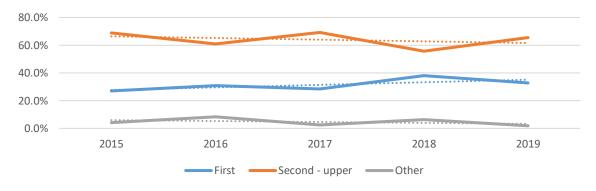
## MPLS Level 6 (Bachelors) Degree Outcomes

(All undergraduates)



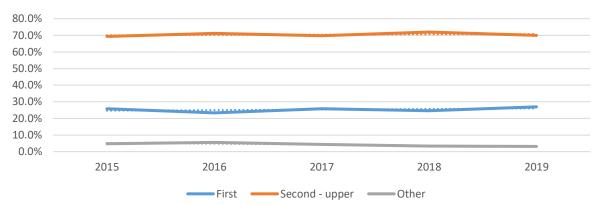
## Medical Science Level 6 (Bachelors) Degree Outcomes

(All undergraduates)



## Social Science Level 6 (Bachelors) Degree Outcomes

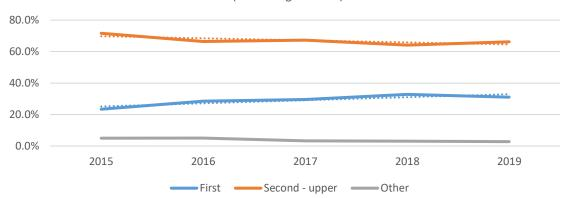
(All undergraduates)



# Outcome trends by gender (all undergraduates)

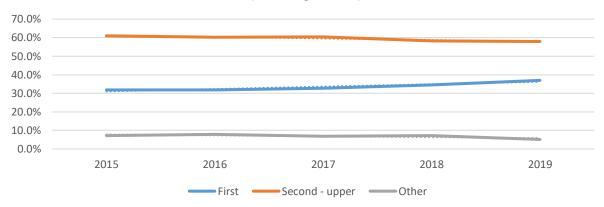
# Female Level 6 (Bachelors) Degree Outcomes

(All undergraduates)



# Male Level 6 (Bachelors) Degree Outcomes

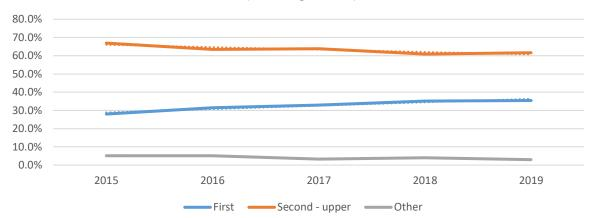
(All undergraduates)



# Outcome trends by ethnicity (all undergraduates)

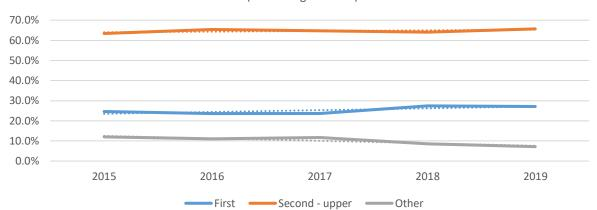
# White Level 6 (Bachelors) Degree Outcomes

(All undergraduates)



# **BAME Level 6 (Bachelors) Degree Outcomes**

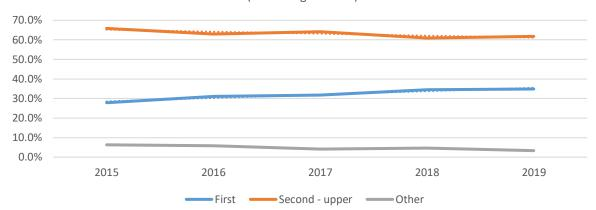
(All undergraduates)



# Outcome trends by disability (all undergraduates)

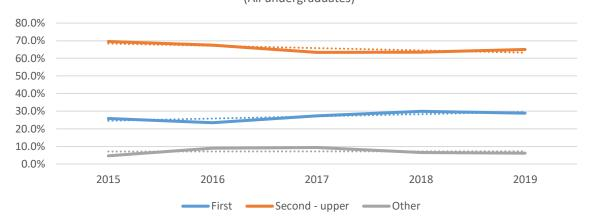
# Non-disabled Level 6 (Bachelors) Degree Outcomes

(All undergraduates)



## **Disabled Level 6 (Bachelors) Degree Outcomes**

(All undergraduates)



Approved by Education Committee 29 May 2020